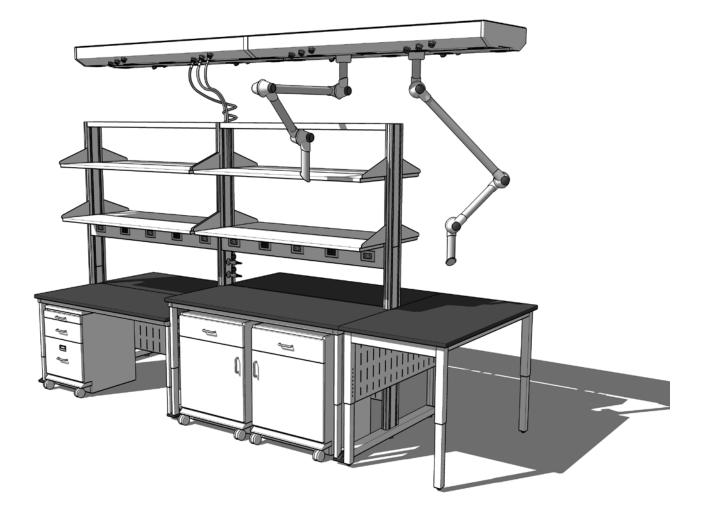
Overhead Service Carriers

• Service Enclosures

Suspended sheet metal enclosure able to accomodate most laboratory plumbing, electrical, data, and localized exhaust requirements. May be pre-plumbed and prewired for easy single-point connection at jobsite. • Ceiling Service Panels

Designed to integrate into a standard ceiling grid providing a low cost method of delivering plumbing, electrical, and data to today's laboratory bench.





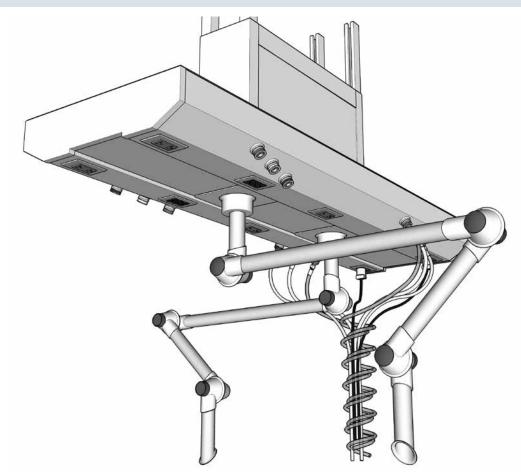
Service Enclosures

Features:

- Compact design able to integrate multiple plumbing, power, lighting, data, and localized exhaust elements
- Available pre-plumbed and pre-wired
- Power components are UL listed, and prewiring is available
- Accommodates localized fume extraction devices
- Accommodates light fixtures
- Sections may be assemblied in the field for continuous runs
- Mounts to standard strut components and hardware
- Available in all standard powder finish colors

- Customized to meet your project requirements
- Accommodates all lab services including:
 - Common gases, air, vacuum, and water
 - High purity and special gases
 - Power and data
 - Lighting
 - Exhaust
- Accepts multiple fitting options including:
 - Standard or fine control valves
 - Pressure gauges and regulators
 - Quick-connect valves
 - Quick-connect fittings and hosesCommunication and data outlets

 - Electrical service outlets
 - Shut-off valves



Alpha Systems

Overall Height

Overall Height

6" nominal

18

6" nominal

5/8" actua

Service Enclosures

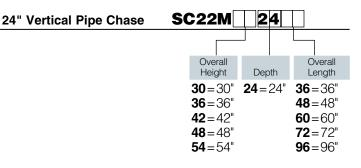


Service Enclosure

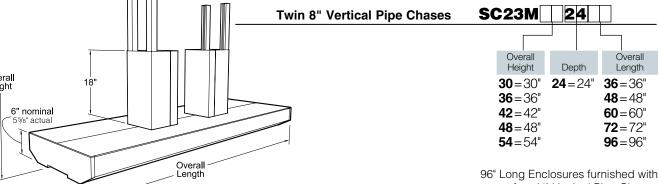
• Available in up to 8 foot lengths Sections may be joined together

to make continuous runs · Specify service and fixture cutouts and locations \mathcal{O} Sections may be pre-plumbed • and pre-wired to a single point of connection Three configurations available. 0 ٠ Order service fittings and • electrical fixtures separately SC21M 24 **Open Support Struts** Overall Overall Height Depth Length **18**=18" **24**=24" **36**=36" **24**=24" **48**=48" **30**=30" **60**=60" **36**=36" **72**=72" **96**=96" **42**=42" **48**=48" **54**=54"

96" Long Enclosures furnished with eight (8) Support Struts



96" Long Enclosures furnished with two (2) Vertical Pipe Chases



four (4) Vertical Pipe Chases

55/s" actua Overall Length Overall Height

Overall Length

Illustrations and specifications are based on most current design and production information available. Kewaunee reserves the right to make changes at any time without notice.

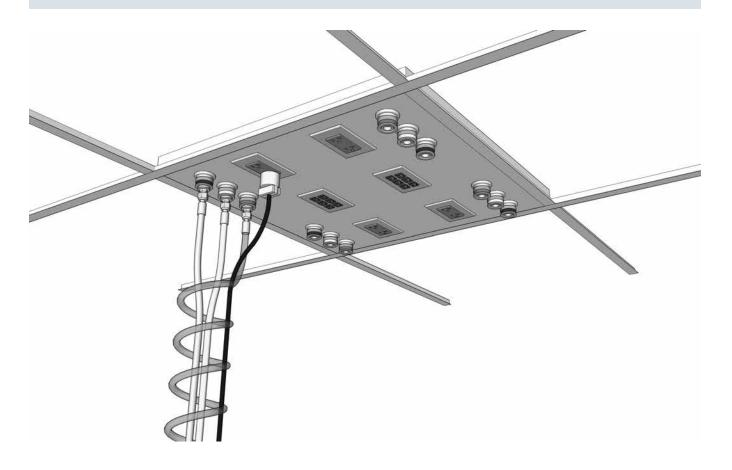


Ceiling Service Panels

Features:

- Designed to integrate into common ceiling grids providing a low cost method of delivering plumbings, electrial, and data services to the lab bench
- Fits in standard 2' x 2' and 2' x 4' ceiling grids
- Power components are UL listed
- Available in standard powder coat finish colors
- May be customized to meet your project requirements

- Accommodates multiple lab services including:
 - Common gases, air, vacuum, and water
 - High purity and special gases
 - Power and data
- Accepts multiple fitting options including:
 - Standard or fine control valves
 - Pressure gauges and regulators
 - Quick-connect valves
 - Quick-connect fittings and hoses
 - Communication and data outlets
 - Electrical service outlets



Alpha Systems



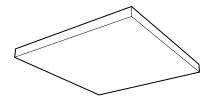
Ceiling Service Panels and Accessories

Ceiling Service Panels are fabricated from powder coated 12 gauge steel in two sizes to fit standard ceiling grid. They can be punched to accept most electrical, data, or service fittings. **Fittings and Fixtures must be ordered separately.**

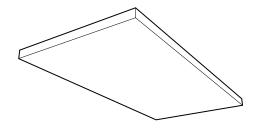
Electrical Fixtures are furnished complete with device, box and cover plate. They may be supplied loose or installed.

Keyed Quick-Connect Fittings are available for Hoses to ease service connection and disconnection during bench relocation. They are available in eight sizes (keys) which keeps service outlets from being connected to the wrong service.

Ceiling Service Panels



Part Number SC10M022424-00 Dimensions (HxDxL) 1¹/₂" x 24" x 24"



Part Number
SC10M022448-00

Dimensions (HxDxL) 1¹/₂" x 24" x 48"

Electrical & Data Fixtures



Twist-lock Single-circuit 20 amp 0620-1K

NEMA L5-20 3-wire, specification grade, 120 VAC, 20 amp, single receptacle.



Dual-circuit Twist-lock 20 amp

0624-1K Black NEMA L14-20 4-wire, specification grade receptacle. Capable of carrying two 120 VAC, 20 amp circuits. **Note:** Check local electrical codes for compliance.



RJ45 8P8C Data/Comm Outlet

0720-0K-6	Cat-6	Black	
0720-0V-6	Cat-6	Ivory	
0720-0K-6a	Cat-6a	Black	
0720-0V-6a	Cat-6a	Ivory	
(2) BJ45 8P8C Outlets			

Fits in $1\frac{1}{4}$ " x 2" cutout.

Panel Mouted Keyed Quick-connect Fittings

Female

Black

for use on
Enclosures & Panels



Panel Mou 3/8" IPS Male	nt
Part Number	Key Color
W-9122-K1 W-9122-K2 W-9122-K3 W-9122-K4 W-9122-K5 W-9122-K6 W-9122-K7 W-9122-K8	Black Orange Green Yellow Blue White Purple Brown

Keyed Quick-connect Fittings

Key Number and	Standard	Female Sleev			Body e Dia.
Color Code	Service	in.	mm	in	mm
K1 Black	Helium	1.13	28.7	0.99	25.1
K2 Orange	Air	1.16	29.5	1.02	25.8
K3 Green	Water	1.19	30.2	1.05	26.6
K4 Yellow	Vacuum	1.22	31.0	1.08	27.4
K5 Blue	Gas	1.24	31.5	1.11	28.1
K6 White		1.28	32.5	1.14	28.9
K7 Purple	Argon	1.31	33.3	1.17	29.7
K8 Brown	Nitrogen	1.34	34.0	1.20	30.4



Alpha Systems

Service Carrier & Panel Accessories

Service Hoses are available in reinforced PVC, polyurethane, or braided stainless steel. PVC hoses are available in 9 colors to match quick-connect color codes.

Power Cords are available in various lengths and configurations.

Specifiy PVC hose color by placing color code at end of hose part number. **Example:** W-1133-36-**02** for Orange hose

Extension Service Hoses



Reinforced PVC Hose

for Non-burning Gases 3/8" IPS Female Inlet 3/8" IPS Male Outlet Length Part Number 36" W-1133-36-0_ 48" W-1133-48-0_ 60" W-1133-60-0_ 72" W-1133-72-0_ 96" W-1133-96-0

Hose Colors			
Color Code	Color	Color Code	Color
01	Black	06	White
02	Orange	07	Purple
03	Green	08	Brown
04	Yellow	09	Clear
05	Blue		
	Code 01 02 03 04	Color CodeColor01Black02Orange03Green04Yellow	Color CodeColor Code01Black0602Orange0703Green0804Yellow09

Hose/Cord Wrap

Braided Stainless Steel Hose

for Natural & Reactive Gases 3/8" IPS Female Inlet 3/8" IPS Male Outlet

Length	Part Number
36"	W-1233-36-00
48"	W-1233-48-00

48"	W-1233-48-00
60"	W-1233-60-00
72"	W-1233-72-00
96"	W-1233-96-00

Keyed Quick-connect Fittings for Hoses

Male Hose Mounted Key **Female Hose Mounted** Key Part Number Color Part Number Color **Quick-connect Fitting Quick-connect Fitting** 3/8" IPS Male W-8111-K1 Black 3/8" IPS Female W-9112-K1 Black W-8111-K2 Orange W-9112-K2 Orange W-8111-K3 Green W-9112-K3 Green W-8111-K4 Yellow W-9112-K4 Yellow W-8111-K5 Blue W-9112-K5 Blue W-8111-K6 White W-9112-K6 White W-8111-K7 Purple W-9112-K7 Purple W-8111-K8 Brown W-9112-K8 Brown **Coiled Hose Hose Wrap Power Cords**

Ĥ



Coiled Polyurethane Hose

for Non-burning Gases 3/8" IPS Female Inlet 3/8" IPS Male Outlet

Length Part Number 72" **W-1533-72**

Illustrations and specifications are based on most current design and production information available. Kewaunee reserves the right to make changes at any time without notice.



Poly Hose Wrap

Spiral wrap for bundling service lines and cords. Expandable from 1" to 2" diameter. May be trimmed to length with scissors.

L	Part Number	Color
36"	F-8250-36-BK	Black
36"	F-8250-36-NA	Natural
72"	F-8250-72-BK	Black
72"	F-8250-72-NA	Natural



Single-circuit 3-wire

120 VAC — 20A — NEMA L5-20			
Length	Part Number	Plug Type	
36"	W-5622-36	Twist-Lock	
48"	W-5622-48	Twist-Lock	
60"	W-5622-60	Twist-Lock	
72"	W-5622-72	Twist-Lock	
96"	W-5622-96	Twist-Lock	

Dual-circuit 4-wire

120 VAC — 20A — NEMA L14-20				
Length	Part Number	Plug Type		
36"	W-5624-36	Twist-Lock		
48"	W-5624-48	Twist-Lock		
60"	W-5624-60	Twist-Lock		
72"	W-5624-72	Twist-Lock		
96"	W-5624-96	Twist-Lock		